

Eftilagimod Alpha Clinical Development Update and New Data from Ongoing Melanoma Study

Date & Time: Wednesday, April 3, 2019, 7:45am Australian Eastern Standard Time

Tuesday, April 2, 2019, 4:45pm US Eastern Daylight Time

Register: Interested investors can register via the following link to the webcast

Register here for webcast

Notice: Forward Looking Statements



The purpose of the presentation is to provide an update of the business of Immutep Limited ACN 009 237 889 (ASX:IMM; NASDAQ:IMMP). These slides have been prepared as a presentation aid only and the information they contain may require further explanation and/or clarification. Accordingly, these slides and the information they contain should be read in conjunction with past and future announcements made by Immutep and should not be relied upon as an independent source of information. Please refer to the Company's website and/or the Company's filings to the ASX and SEC for further information.

The views expressed in this presentation contain information derived from publicly available sources that have not been independently verified. No representation or warranty is made as to the accuracy, completeness or reliability of the information. Any forward looking statements in this presentation have been prepared on the basis of a number of assumptions which may prove incorrect and the current intentions, plans, expectations and beliefs about future events are subject to risks, uncertainties and other factors, many of which are outside Immutep's control. Important factors that could cause actual results to differ materially from assumptions or expectations expressed or implied in this presentation include known and unknown risks. Because actual results could differ materially to assumptions made and Immutep's current intentions, plans, expectations and beliefs about the future, you are urged to view all forward looking statements contained in this presentation with caution.

Additionally, the INSIGHT investigator sponsored clinical trial described in this presentation is controlled by the lead investigator and therefore Immutep has no control over this clinical trial. This presentation should not be relied on as a recommendation or forecast by Immutep. Nothing in this presentation should be construed as either an offer to sell or a solicitation of an offer to buy or sell shares in any jurisdiction.

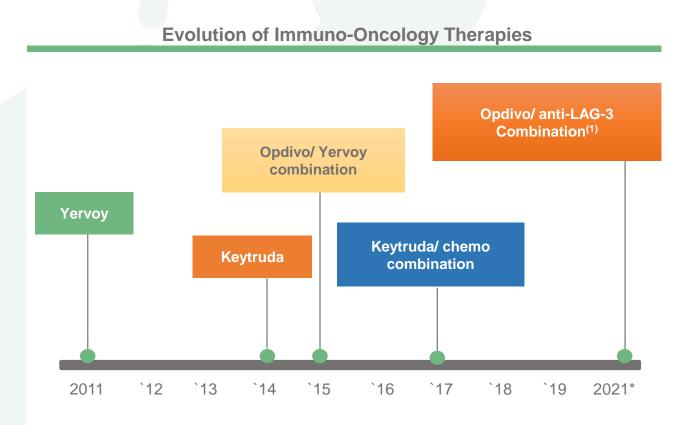


LAG-3 Overview

Evolution of Checkpoint Therapies



LAG-3 has the potential to be the next meaningful checkpoint target...

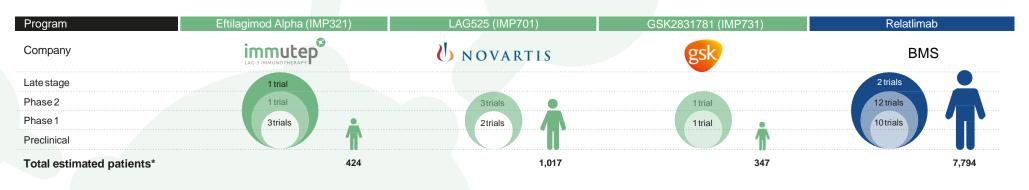


- Existing immuno-oncology therapies are CTLA-4, PD-1 and PD-L1 antagonists and are approved for many disease indications
- However, only 15 40% of solid tumors in patients respond to monotherapy
- Immuno-oncology market will be worth approximately US\$14 billion in 2019, rising to US\$34 billion by 2024, with checkpoint therapies accounting for most of the market⁽²⁾

LAG-3 Therapeutic Landscape Overview



Immutep is the leader in developing LAG-3 modulating therapeutics



Program	MK4280	BI 754111	TSR-033	MGD013	XmAb-22841	INCAGN02385	FS-118	SYM022
Company	Merck & Co. Inc.	B.I.	Tesaro ⁽¹⁾	Macrogenics	Xencor	Incyte Corp.	F-Star	Symphogen A/S
Pivotal								
Phase 2	1 trial	1 trial						
Phase 1	2 trials	3 trials •	1 trial	1 trial	1 trial	1 trial	1 trial	1 trial
Preclinical						Ť	•	Ť
Total estimated patients*	814	529	260	243	230	55	51	30

Program	IMF	P761	AM003	TSR-075	IBI-110	LAG-3/ PDL1 Bi.	LAG-3 Bi.		Key
Company	immu LAG-3 IMMUNO	Jtep [©]	Armo Biosciences	Tesaro ⁽¹⁾	Innovent Biologics	Avacta Group	TRIGR Therapeutics		Indicates one product; size indicates stage of
Pivotal							-		development, green =
Phase 2									product either developed
Phase 1									license from Immutep
Preclinical									
								T	Indicates No. of patients on trials

Notes:

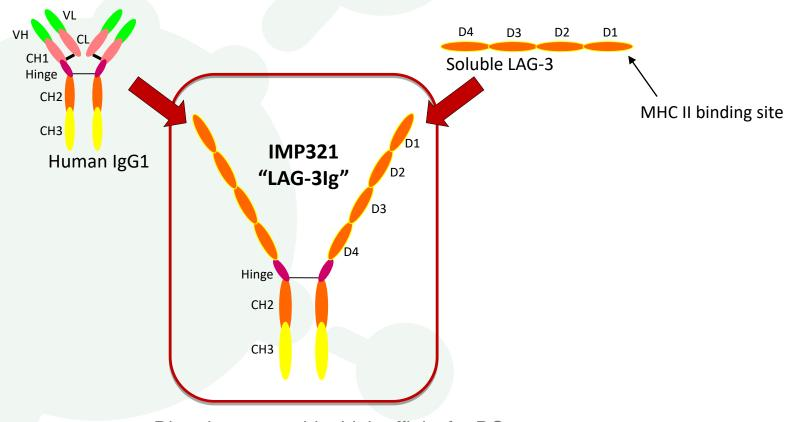


Eftilagimod Alpha (Efti, IMP321)

Eftilagimod Alpha



Efti is a soluble recombinant fusion protein consisting of the Fc portion of a human antibody and the four extracellular domains of LAG-3

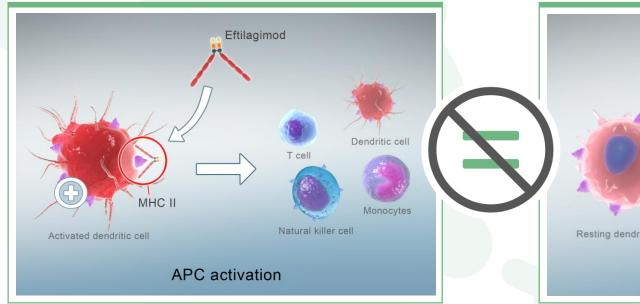


- Dimeric, very stable, high affinity for DC
- Antigen presenting cell (APC) activator
- Unique mechanism of action and potentially first-in-class

Efti - Innovative LAG-3 IO Product Candidate immutep

- Only APC targeting LAG-3 product candidate currently in clinical development
- A unique approach ("turning cold tumors into hot tumors" with LAG-3)
- Synergistic with other therapeutic agents and modalities e.g. IO agents, chemotherapy

"PUSHING THE ACCELERATOR ON IMMUNE RESPONSES"

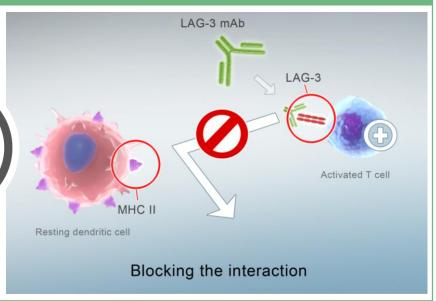


Efti is a MHC II agonist

APC activator

- Boost and sustain the CD8+ T cell responses
- Activate multiple immune cell subsets

"RELEASING THE BRAKE ON THE T CELL"



LAG-3 antagonist, or blocking, antibodies:

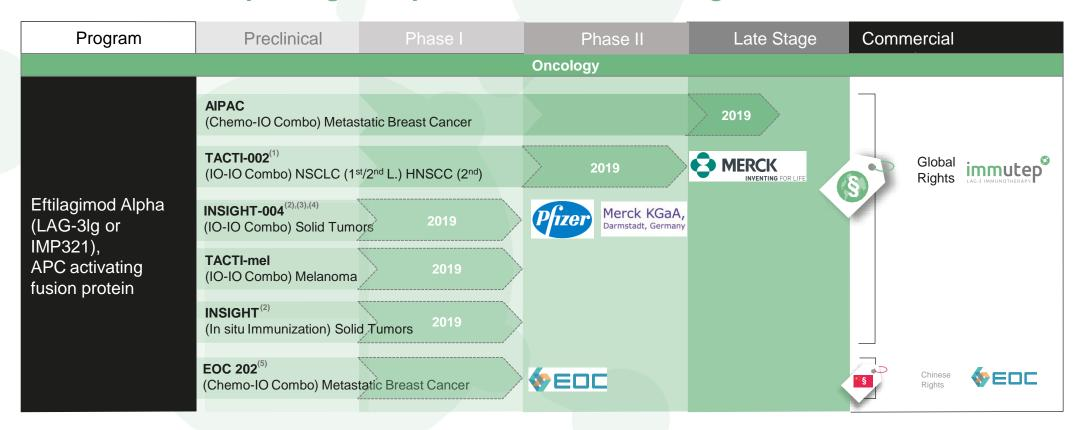
Immune checkpoint inhibitor

 Increase cytotoxicity of the pre-existing CD8 T cell response

Eftilagimod Alpha Clinical Trials*



Expecting multiple data readouts throughout H2 2019*



- clinical trial is currently planned and not active INSIGHT Investigator Initiated Trial ("IIT") is controlled by lead investigator and therefore Immutep has no control over this clinical trial
- In combination with BAVENCIO® (avelumab)
- Clinical trial is currently planned and not active
- EOC Phama is the sponsor of the EOC 202 clinical trial which is being conducted in the People's Republic of China

Actual timing of data readouts may differ from expected timing shown above. Information in pipeline chart current as at 12 February 2019.

In combination with KEYTRUDA® (pembrolizumab) in non-small cell lung carcinoma ("NSCLC") or head and neck carcinoma ("HNSCC");



Efti Clinical Development Overview



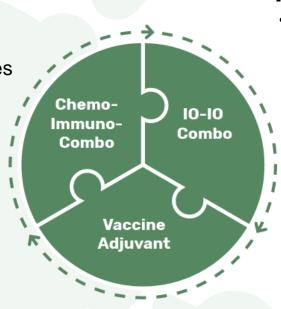
Efti - Areas of Development Multiple Strategies



Efti has multiple shots on goal in different indications and in different combinations

Chemo-immunotherapy

- Exploit the antigen debris from chemotherapy with an APC activator → combination with agents such as taxanes (e.g. paclitaxel)
 - European Phase IIb AIPAC (Immutep)
 - Chinese Phase I Chemo Combo in MBC pts (EOC)



IO-IO combination

- Increase response rates and durability, overcoming resistance in combination with IO agents with complementary mechanisms (e.g. pembrolizumab, avelumab)
 - Phase I TACTI-mel (Immutep)
 - Phase II TACTI-002 (Immutep¹)
 - Phase I INSIGHT Stratum D (Immutep²)

Cancer vaccine or in situ vaccination

- Stimulate the immune system locally → intratumoral or in vaccination studies
 - Phase I Solid Tumors (Cytlimic)
 - Phase I INSIGHT Stratum A+B (IKF3)



Efti TACTI-mel results





TACTI-mel: <u>Two ACTive Immunotherapeutics in Melanoma</u>

24 patients,4 cohorts of 6 patients



Efti (IMP321) + anti-PD-1 (Keytruda®)



Phase I, multicenter, open label, dose escalation



Recommended Phase II dose, safety and tolerability

Other objectives	PK and PD of efti, response rate, PFS
Patient Population	Metastatic melanoma



7 sites in Australia

- Part A: 1, 6 and 30 mg efti s.c. every 2 weeks starting with cycle 5 of pembrolizumab
- Part B: efti at 30 mg s.c. every 2 weeks starting with cycle 1 of pembrolizumab
- → Status: recruitment completed; interim results on following slides
- Pembrolizumab (Keytruda®) 2 mg/kg every 3 weeks i.v. part A and B



Efti in Melanoma TACTI-mel – Safety Part A + B



Efti has a favorable safety profile in combination with pembrolizumab - No DLTs or MTDs and no new safety signals observed

Frequent TEAE (selected if ≥ 15 % of pts)

Adverse Event*	Any grade N (%)	≥ Grade 3 N (%)
Abdominal pain (various terms)	5 (21)	-
Arthralgia	5 (21)	1 (4)
Cough	4 (17)	-
Diarrhea / Colitis	6 (25)	1 (4)
Fatigue	12 (50)	-
Headache	4 (17)	-
Injection site reaction	6 (25)	-
Nausea	7 (29)	-
Rash##	12 (50)	1 (4)

- 10 SAEs in 9 pts; one related to pembrolizumab, none to efti
- 6 pts (25 %) with ≥ 1 AE ≥ grade 3 (no grade 5)

Grade 3 / 4 TEAEs and rel. to study treatment

Reported term	Grade 3 N (%)	Grade 4 N (%)	Rel to efti / pembro
Maculo-papular rash	1 (4 %)	-	No / Yes
Decreased renal function	1 (4 %)	-	Yes / No
Colitis	1 (4 %)	-	No / Yes
Altered liver functions	1 (4 %)	-	No / Yes
Arthralgia	1 (4%)	-	No / Yes

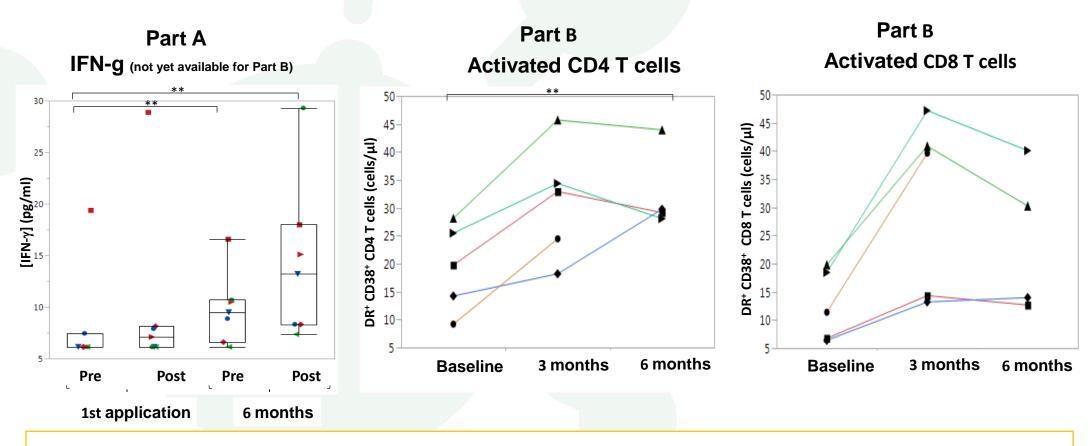
- 2 pts died due to AE (grade 4 intracranial hemorrhage, not related to treatment; grade 4 Sepsis, not related to treatment)
- 1 pt disc. due to an AE (anaemia; not related to treatment)
- 6 pts experienced treatment delays due to AEs



Efti in Melanoma TACTI-mel – Blood Pharmacodynamics



Sustained markers of immune response observed



- At 6 months, pre-dose (i.e. 14 days after last injection) serum IFN-γ is elevated: sustained increase of systemic Th1 status (i.e. not at the tumor site only, but in the whole organism)
- ✓ Also increased absolute numbers of activated CD4 and CD8 cells for all patients in part B
- ✓ Improved Th1 status and increased activated T cells numbers have also been reported for efti + chemo (AIPAC)



Efti in Melanoma TACTI-mel – Baseline Characteristics



Patients in very late stage of disease (M1c, elevated LDH, liver metastasis)

Baseline Characteristics	Part A N = 18 (%)	Part B N = 6 (%)	Overall N =24 (%)
Median Age	67 yrs	61 yrs	62 yrs
Sex (f/m)	6 % / 94 %	17 % / 83 %	8 % / 92 %
ECOG 1 / 0	22 % / 78 %	50 % / 50 %	29 % / 71 %
Pre-treated with BRAF/MEK/ipilimumab	5 (28 %)	0 (0 %)	5 (21 %)
Poor prognostic marker at study entry			
Elevated LDH (>ULN)	7 (39%)	5 (83%)	12 (50 %)
Liver metastasis	10 (56 %)	2 (33 %)	12 (50 %)
Lung metastasis	11 (61 %)	5 (83 %)	16 (67 %)
Metastatic stage M1c	14 (78 %)	6 (100 %)	20 (83 %)



Efti in Melanoma TACTI-mel – Results Part A



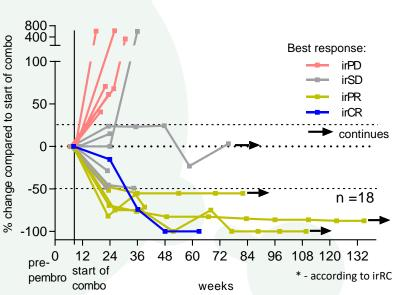
Majority not responding to pembrolizumab monotherapy → Tumor shrinkage in 56 % incl. 2 pts with disappearance of all target lesions

Best Overall Response acc. to irRC	N = 18 (%)
irCR	1 (6 %)
irPR#	5 (28 %)#
irSD	6 (33 %)
irPD	6 (33 %)
Best overall response rate (ORR)	6 (33 %)
Patients with tumor shrinkage	10 (56 %)
Disease control rate	12 (66 %)

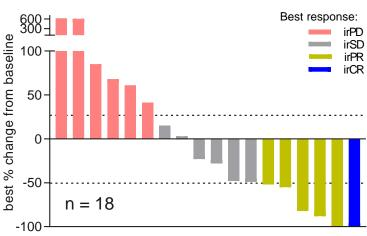
- incl. 1 pt with complete disappearance of all target lesions; CR acc. to RECIST 1.1

Exploratory analysis (C1D1 pembrolizumab): ORR of 61 %

Spider plot* (part A)
(starting with cycle 5 of pembrolizumab)



Waterfall plot* (part A)
(starting with cycle 5 of pembrolizumab)



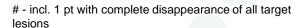


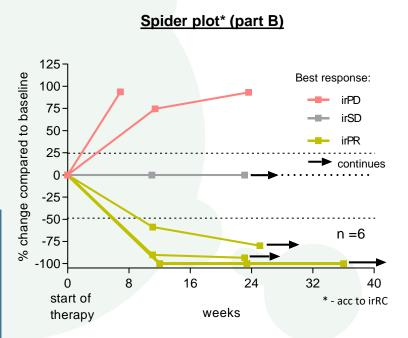
Efti in Melanoma TACTI-mel – Results Part B

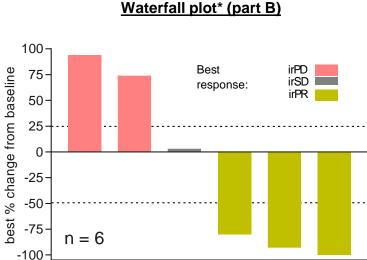


Confirmed deep partial responses in 3 (50%) of the pts Treatment of 4 pts ongoing, all over 6 months

Best Overall Response acc. to irRC	N = 6 (%)
irCR	0 (0 %)
irPR#	3 (50 %)#
irSD	1 (13 %)
irPD	2 (25 %)
Best overall response rate (ORR)	3 (50 %)
Patients with tumor shrinkage	3 (50 %)
Disease control rate	4 (66 %)







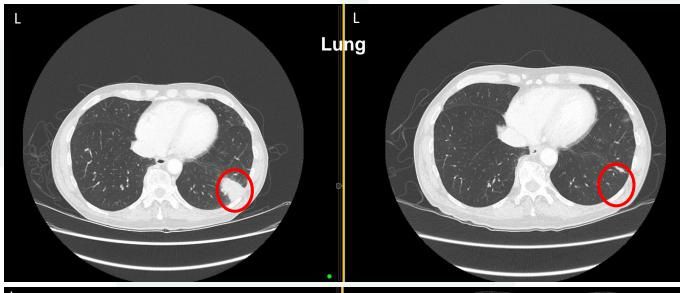


Efti (IMP321) in Melanoma TACTI-mel – Results Part B – Single Case

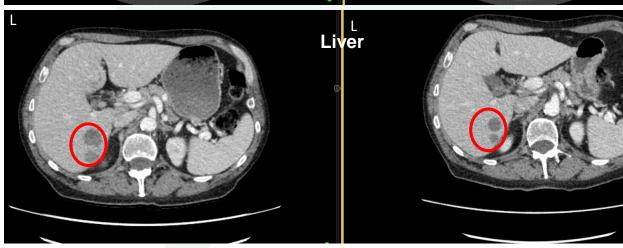


July 2018 (baseline)

January 2019 (6 months)



- 69 year old male
- Multiple lung, bone, liver and lymph node metastases from melanoma → M1C stage
- BRAF wild type
- ECOG 1



→ clear regression of lung and liver metastases → treatment continues (6+ months)



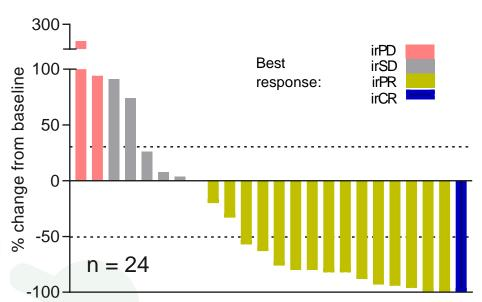
Efti in Melanoma TACTI-mel – Analysis Parts A+B (1)



Overall response rate is 58% and 58% of patients are progression-free 6 months after start of pembrolizumab (1)

ORR acc. to irRC (C1/D1 analysis) ⁽¹⁾	N = 24 (%)
irCR	1 (4%) ⁽¹⁾
irPR#	13 (54%)(1),(2)
irSD	6 (25%) ⁽¹⁾
irPD	4 (17%) ⁽¹⁾
Overall response rate (ORR)	14 (58%) ⁽¹⁾
Progression-free at 6 months	14 (58%) ⁽¹⁾

Waterfall Plot* (part A+B) (starting cycle 1 day 1 pembrolizumab)



Note Trial Design TACTI-mel part A: Combination treatment of efti and pembrolizumab starts at cycle 5 in patients not responding well or progressing on pembrolizumab → difficult to compare to any historical control

How does the efficacy looks from the start of pembrolizumab?

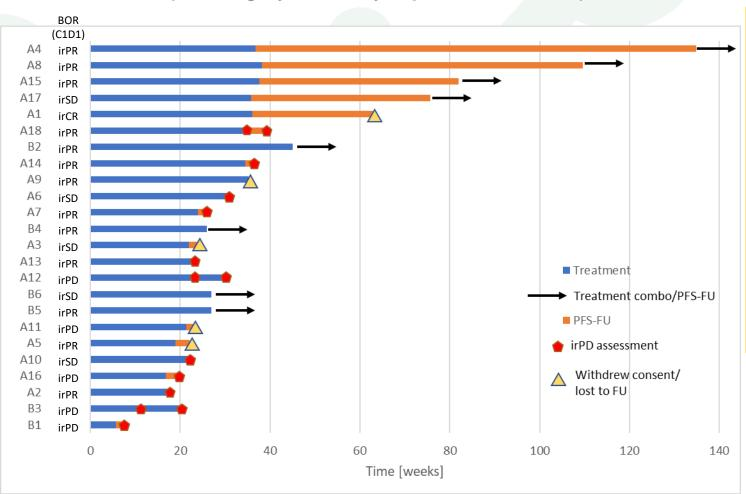
→ Performed exploratory analysis starting from cycle 1 day 1 of pembrolizumab, including the 4 cycles pembrolizumab monotherapy ("C1/D1 Analysis") and include pts from part B



Efti in Melanoma TACTI-mel – Analysis Parts A+B (2)



Swimmerplot parts A + B (starting cycle 1 day 1 pembrolizumab)



Conclusion

- No treatment termination due to safety issues of the combination
- 5+ pts on treatment for > 12 months → durable responses
- 8 (4 part A) and (4 part B) patients still progression free and under treatment

Note: BOR – best overall response per patient with start of

pembrolizumab as baseline



Efti in Melanoma Comparison to historical controls



How does the data fit in the treatment landscape and in comparison to pembro monotherapy?

TACTI-Mel enrolled ipilimumab (ipi) naive and ipi pre-treated patients > Keynote-002 (pre-treated) and Keynote-006 (naive) used for comparison

Baseline Characteristics	Tacti-Mel (C1/D1 response analysis) Pembro 2 mg/kg N=24 in %	KN-006 (ipi naive) Pembro 10 mg/kg n=277 in %	KN-002 (ipi pre-treated) Pembro 2 mg/kg n=180 in %
Metastatic stage M1c	83%	68%	82%
ECOG 1 / 0	29% / 71%	32% / 68%	45% / 55%
irCR	4% ⁽¹⁾	6% ⁽²⁾	2% ⁽²⁾
ORR	58% ⁽¹⁾	33% ⁽²⁾	21% ⁽²⁾
Progression-free at 6 months	58% ⁽¹⁾	46% ⁽²⁾	34% ⁽²⁾

58 % response rate^(1, 2) and 58 % progression free at 6 months^(1, 2) with the PD-1 antagonist pembrolizumab and APC activator eftilagimod alpha in very late stage partly pre-treated metastatic melanoma patients



Clinical Development Updates TACTI-002 / INSIGHT-004 /AIPAC



Efti - Clinical Development TACTI-002 (Phase II)



TACTI-002: Two ACTive Immunotherapeutics in different indications

Simon's 2 stage design; 3 indications; 109 pts



Efti (IMP321) + Pembrolizumab (Keytruda®) for 12 months + 12 months pembrolizumab mono



Phase II, multinational (EU + US + AU), open label



ORR, PFS, OS, PK, Biomarker; Safety and tolerability

Patient Population	A: 1st line NSCLC PD-X naive B: 2nd line NSCLC, PD-X refractory C: 2nd line HNSCC, PD-X naïve
Treatment	30 mg Efti (IMP321) s.c. 200 mg Pembrolizumab i.v.

Status Report (Apr 2019)

- ✓ Fully approved in all countries (ES, GB, US, AU)
- √ >10 patients enrolled
- First data expected mid 2019



13 sites in Europe / US / Australia

In collaboration with



Key features: PD-X refractory patients (part B), chemo-free option for NSCLC, first FDA IND



Efti - Clinical Development **INSIGHT-004 (Phase I)**



INSIGHT-004 - Dose escalation of efti in combination with avelumab

Dose escalation, solid tumors, 2 cohorts of 6 pts each



Efti (IMP321) + Avelumab (Bavenico®) for 6 months + 6 months avelumab monotherapy



Phase I. monocenter DE. open label, IIT



RP2D, Safety, ORR, PFS, PK, PD

Patient Population	Solid tumors after failure of standard therapy
Treatment	6/30 mg Efti (IMP321) s.c. 800 mg avelumab i.v.; Both every 2 weeks

In collaboration with



Status Report (Apr 2019)

- 1 site in Germany
- ✓ Protocol approved by CA/ED
- First patient expected in Q2 2019

Key features: safety with a PD-L1 antagonist avelumab



Efti - Clinical Development AIPAC



AIPAC: Active Immunotherapy PAClitaxel in MBC



Other Objectives	Anti-tumor activity, safety and tolerability, PK, immunogenicity, quality of life
Patient Population	Advanced MBC indicated to receive 1st line weekly paclitaxel
	Run-in: Paclitaxel + IMP321 (6 or 30 mg)
Treatment	Arm 1: Paclitaxel + IMP321 (30 mg)
	Arm 2: Paclitaxel + Placebo
Location	>30 sites in 7 (GB, DE, PL, HU, FR, BE, NL) EU countries

Status Report (Apr 2019)

- √ To-date, efficacy and safety data (ASCO 2018) inline with historical control group / prior clinical trials (Brignone et al J Trans Med 2010, 8:71)
- √ Regulatory approval in 7 EU countries
- \checkmark >200 patients recruited in Stage 2 \rightarrow LPI expected May/Jun 2019
- Primary read out expected within 12 months dependent on the number of events, but not before Q.4 2019

Key features: double blinded, potentially pivotal trial in metastatic breast cancer patients

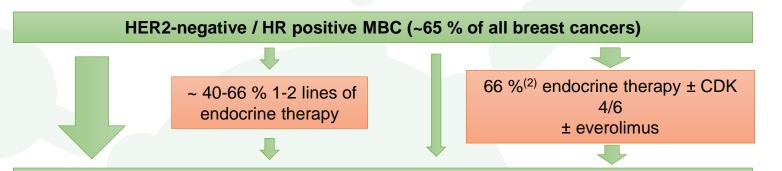


Efti - Areas of Development Potential Target Markets



Treatment Landscape MBC (Before AIPAC)

Treatment Landscape (Today)



Chemotherapy (paclitaxel, capecitabine and others)

MBC patients are heavier pretreated > chemotherapy may be less effective

AIPAC randomized → no bias

MBC

- ~800,000 new cases p.a. worldwide with HER-HR + BC
- Despite all changes → no improvement for patients receiving chemotherapy
- Paclitaxel one of the most widely used chemotherapies

Other indications/combinations

- Efti is investigated in **melanoma** with **pembrolizumab** (2019 estimated global sales of US\$9.8 billion⁽¹⁾)
- Efti is investigated in **head and neck** and two different treatment lines of NSCLC with pembrolizumab
- Efti is investigated with **avelumab** (2019 estimated sales of US\$242 million⁽¹⁾)

Multiple shots on goal in large indications \rightarrow efti not limited by indication/combination





- ✓ Favorable safety profile
- ✓ Sustained systemic immune response
- ✓ Encouraging efficacy data in different settings
- ✓ Clinical trials with industry leading collaborators
- ✓ Potentially low cost of goods
- ✓ Potential pipeline in a product
- ✓ Late stage clinical development with multiple "shots on goal"



Thank you!